# LIGHTLas 577

YELLOW LASER PHOTOCOAGULATOR with SP-Mode®



THE NEW GOLD STANDARD IN DEPENDABILITY, INTEGRATION AND PERFORMANCE



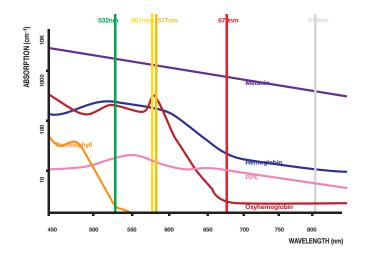
# SUPERIOR PERFORMANCE IN TRUE YELLOW



Recognized as the new gold standard in laser therapy, LIGHTLas 577 increases clinical efficiency and delivers unparalleled safety. The high-performance true yellow wavelength enables delivery of safer, faster and more controlled treatments.

## Optimum Absorption by Oxyhemoglobin

 Absolute Control: Provides low light scattering in intraocular transit for increased accuracy and superior transmission.



• **Reduced Power:** Typically requires 50% less power to achieve the same therapeutic effects as conventional green laser photocoagulation.

### Negligible Absorption by Xanthophyll Pigments

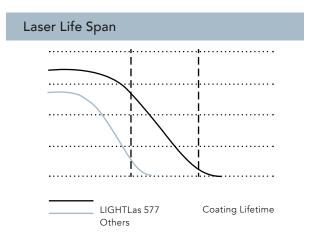
- Closer Approach: Significantly increases the safety margins for macular treatment with immediate access to fovea when compared to other wavelengths.
- Minimized Thermal Damage: Decreased thermal spread to reduce functional damage and scar enlargement.

## Consistent Power Delivery Across Life Span

- Laser Cavity Bonding: Patented design with a 2.0 W laser cavity assures exceptional life span and stability of the system.
- Instant Duty-Cycle Circularity: This feature assures stable and uniform treatment profile for maximized clinical outcomes.

# Output Stability and Energy Density LIGHTLas 577 Others

 Superior Laser Crystal Coating: The advanced coating technology offers 10 times higher damage threshold than most conventional photocoagulators. This superior coating enables advanced energy stability over prolonged use.



#### **NEXT-GENERATION OPTIONS**

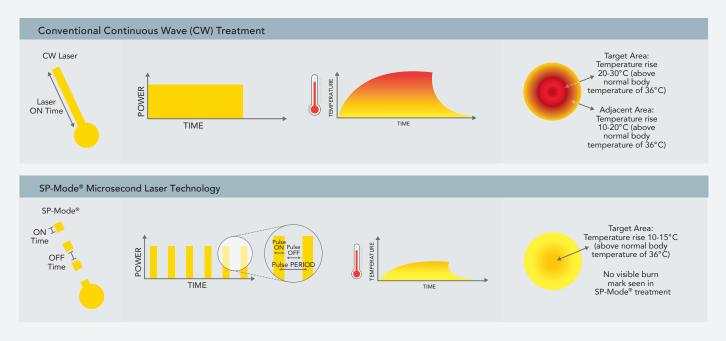


In addition to delivering clinically superior performance, LIGHTLas 577 can help optimize patient outcomes with the use of traditional continuous wave or our exclusive next-generation SP-Mode® Microsecond Laser Technology.

#### SP-Mode® Microsecond Laser Technology

The latest innovation in LIGHTMED laser therapy, SP-Mode® offers a groundbreaking treatment approach to achieving optimal clinical outcomes. Ongoing studies show that physicians are now able to:

- Eliminate laser-induced thermal tissue damage and treatment side effects
- Deliver a broader range of treatment modalities
- Treat disorders at a much earlier stage
- Provide repeat treatment in retinal and glaucoma applications



LIGHTLas 577 - Yellow Laser		
GLAUCOMA	Primary Open Angle Glaucoma	SP-Mode® Laser Trabeculoplasty (SPLT)     Laser Trabeculoplasty
RETINA	<ul> <li>Proliferative Retinopathy (Diabetic, Retinal Vein Occlusion)</li> <li>Macular Edema</li> <li>Barricade of Retinal Tears/Lattice Degeneration/Detachments</li> <li>Sub-Retinal (Choroidal) Neovascularization</li> </ul>	<ul> <li>Pan Retinal Photocoagulation (PRP)</li> <li>Retinopexy</li> <li>Endophotocoagulation</li> <li>Focal Treatment</li> <li>Grid Treatment</li> </ul>
MACULA	<ul> <li>Diabetic Macular Edema (DME)</li> <li>Central Serous Chorioretinopathy (CSC)</li> </ul>	• SP-Mode® Macular Laser Treatment

# DEPENDABILITY MEETS EASE OF USE



Compact and efficiently designed to maximize workspace and optimize workflow, the LIGHTLas 577 provides a dependable, easy-to-use platform to help meet and enhance your treatment goals.

#### **Superior Slit Lamp Option**

Recognized as one of the world's finest slit lamp laser integration systems, the LIGHTMED system provides outstanding control, increased safety, and enhanced clinical flexibility.

- 50-1000 μm for continuous variable spot size
- True parfocal optical system provides superior energy distribution and clinical versatility
- Optical design and superior lenses allow a larger field of view and a precise, crystal-clear view of the retina
- Provides an unobstructed, variable working distance between objective lens and patient for improved comfort
- LED slit lamp illumination offers lasting performance with a cooler light for "easier on the eyes" treatments and increased patient comfort





#### Portable Space-Saving Design

- Small and Sleek Design: Compact footprint provides additional workspace and can be easily integrated into any clinic or operating room workstation.
- Convenient and Portable: Each LIGHTLas 577 includes a portable carrying case to move between different locations.

#### **Intuitive Touch Screen Technology**

• **User-Friendly:** Easy-to-read 7" backlit LCD touch screen includes menus with simple selection and treatment settings.

#### **Wireless Foot Pedal With Power Control**

• **Ergonomically Designed:** Foot pedal allows for hands-free operation for increased visual focus. A simple tap adjusts treatment power settings quickly and easily.



#### **ULTIMATE INTEGRATION**

LIGHTLas 577 offers a selection of combinations to address retinal and glaucoma diseases. Dual and tri combo laser integration and unique slit lamp option help maximize control, improve safety, and enhance clinical outcomes.



#### **Dual and Tri Combo Laser Integration**

LIGHTLas 577 works with the LIGHTLas YAG-V, LIGHTLas SLT and LIGHTLas SLT Deux-V to form a powerful and complete photocoagulator/photodisruptor/SLT workstation—all with vitreolysis.

## Range of Slit Lamp Delivery Adapters

Engineered with automatic recognition of delivery devices and treatment modes for simple selection and safer application, the LIGHTLas 577 includes an extensive range of slit lamp delivery adapters (SLAs) to fit most Haag-Streit style (with clones) and LIGHTMED slit lamps.

#### Keeler Vantage Laser Indirect Ophthalmoscope (LIO) Compatibility

Integrated LED LIO provides unique controls of aperture size and spot positioning for enhanced, precise viewing.

- Cooler LED Color: Provides brighter illumination for easier visibility of retinal pathologies.
- HiMag Lens: Offers high quality stereoscopic images with 1.6X additional magnification.
- Intelligent Optical System (IOS): Allows physician to select one of three aperture sizes, and optics auto-adjust via the IOS.

#### **LIGHTLas 577 TECHNICAL SPECIFICATIONS**

MODEL	LIGHTLas 577 YELLOW LASER PHOTOCOAGULATOR
Laser System	Optically Pumped Semiconductor Laser (OPSL) true CW and SP-Mode®
Safety Classification	Class 4
Wavelength	577 nm yellow
Power Output	0.05 – 2.0 W, continuously variable
Max Power at Cornea	2.0 W (Endo, LIO, and SLA at all spot sizes)
Pulse Duration	0.01 – 3.0 s, continuously variable
Pulse Interval	Variable from 0.01 – 3.0 s, and continuous
SP-Mode® Settings (Sub-Threshold Laser Therapy)	<b>Duration:</b> 150 μs $-$ 600 μs (in 50 μs increments) <b>Duty cycle:</b> 5% $-$ 30% (in 2.5% increments) <b>Period:</b> 1400 μs $-$ 1850 μs (in 50 μs increments)
Cooling	Auto Fan & TEC's for Laser & Crystal
Treatment Spot Size	50 - 1000 μm Integrated Version
Aiming Beam	Laser diode 635-650 nm red, 0.1 – <1 mW, max. power 1.0 mW
Slit Lamp Illumination	LED XLamp® XM-L2 2.85 V 10 W
Aiming Laser Safety Classification	Class 2
Dimensions (Laser Console)	13 cm (H) x 36 cm (W) x 33 cm (D)   5.1 in (H) x 14.5 in (W) x 12.9 in (D)
Weight (Laser Console)	12 kg   26.4 lbs
Power Requirements	100-230 VAC, 50-60 Hz Auto Ranging

#### LASER INDIRECT OPHTHALMOSCOPE

Indirect Model	Keeler Vantage
Retinal Spot Size	1100 $\mu$ m, measured at 280 mm from the front face of the LIO
Illumination Power	From laser console or stand alone power source
Fiber Length	3 m
Weight	800g
Safety Filter	Fixed filter OD 4 @ 577 nm

Specifications are subject to change without notice. LIGHTMED  $\,$ devices are made strictly in accordance with the international laser safety regulations and standards: EN60601-1, EN60601-1-1, EN60601-1-1-2, EN606901-2-22, IEC 60825-1

#### **Optional Accessories**

- Endoprobes (straight, flexible, illuminated) 20G, 23G, 25G, 27G
- TruSpot Slit Lamp Adaptor (SLA) for Haag-Streit (analogues)
- TruSpot Slit Lamp Adaptor (SLA) for LIGHTLas YAG-V, LIGHTLas SLT, and LIGHTLas SLT Deux-V
- LaserLink Integrated Slit Lamp (SL980)
- Keeler Vantage Laser Indirect Ophthalmoscope (LIO)
- Wireless power control foot pedal
- Motorized and fixed safety filter for microscopes
- Mobile SMART Cart









